DEVELON

Crawler Excavators

DX245NHD-7 DX235LC-7



DX245NHD-7 DX235LC-7

Maximum power	173 hp	173 hp
Operating weight	25.1 t	23.2 t
Bucket capacity	1.3 m ³	1.3 m ³





RAISE PROFITS, PRODUCTIVITY & FUEL EFFICIENCY

RELIABILITY

Reinforced castings and forged steel pivot points and reinforced heavy-duty arm and boom to withstand high-impact materials. Monoboom or articulated boom for added versatility. Improved hydraulic line routing to protect your investment and handle any application with success.

VERSATILITY

A new attachment mode, with a priority valve on the attachment, results in higher working efficiency when moving the arm and using the attachment at the same time. A specific tiltrotator mode, for more precision and less back pressure when high flow is required.

YOUR SAFETY IS OUR PRIORITY

Rear and right side cameras as standard, anti-slip steps and platforms, as well as guard rails on upper structure.

Optional: a 360° all-around view camera (AVM) can be linked with unique ultrasonic detection for maximum safety while working with people around.

Large side mirrors, 9 powerful LED work lights (4 additional lights possible as an option), travel alarm.

PRODUCTIVITY

State-of-the-art bucket and arm digging forces. Delivers higher productivity and reduced fuel consumption in an efficient and comfortable work environment.

UNIQUE HEAVY-DUTY UNDERCARRIAGE (DX245NHD-7 ONLY)

The DX245NHD-7 is designed for the most severe applications. Chains, rollers, sprocket, shoes and the chassis itself are oversized to increase lifetime in the most abrasive applications. In addition, this model has only 2.54 m transportation width to meet transport regulations.



EXCELLENT STABILITY

Both the DX245NHD-7 and the DX235LC-7 deliver remarkable stability and lifting performances.

UNRIVALLED COMFORT

One of the most spacious cabs in the market, with low noise & vibration levels and excellent all-round visibility. Thanks to the heating and even an optional cooling functionality of the premium seat and improved air ventilation in the DX245NHD-7 and DX235LC-7, you can focus on the job at hand in any situation.

OPERATE AT EASE

New Develon Smart Touch screen, an easy to read and use 8" touch screen integrates all functions and settings of your machine in one place. Don't miss any important call thanks to the hands-free phone system. And forget fumbling with keyholes: unlock the door remotely, and start or stop the engine with the included Develon Smart Key.

ENGINE

Exceptionally powerful – with high torque at low revs – the new Develon engine combines reliability and low environmental impact. This Stage V compliant 6 cylinder engine delivers 129 kW at 1800 rpm.

FULL CONTROL OVER FUEL CONSUMPTION

The latest evolution of the legendary Stage V Develon DLo6P engine achieves greater fuel savings thanks to the 3rd generation of Smart Power Control (SPC3) Take full control over your fuel consumption with the settable engine shut off.

ADVANCED FILTRATION

Highest efficiency filters & cleaners remove water, dust & particles to protect your investment optimally.

EASY MAINTENANCE

Maintenance data directly available from control panel. Easy access to all filters from ground level. Cooling compartment equipped with fine mesh for the intake air, to protect coolers and minimize downtime.





TOP PERFORMANCE AND FUEL EFFICIENCY

THE POWER TO RAISE PRODUCTIVITY

- The DX245NHD-7 and DX235LC-7 are equipped with the latest generation Develon engine
- Stage V compliant, this engine boasts extremely low emissions because reducing our environmental impact is paramount to us
- Exhaust gases are purified by Selective Catalytic Reduction (SCR) technology, a Diesel Oxidation Catalyst (DOC) and a Diesel Particulate Filter (DPF)

EFFICIENT FUEL MANAGEMENT

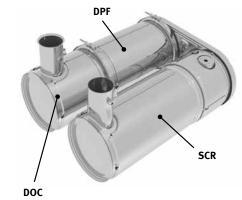
- Choice of 4 power modes (Eco Standard Power Power Plus) and automatic Smart Power Control system for optimal power and reduced fuel consumption in all conditions
- Engine auto-shut-off: shuts down the engine after the machine has been idling for a specified time. The operator can set the delay before shut-off via the Develon Smart Touch screen

VARIABLE PRESSURE TURBOCHARGER

Provides optimal air flow to the engine combustion chamber under all speed and load conditions, so that exhaust gas is cleaner and fuel economy is improved.

SPC3 (3RD GENERATION OF SMART POWER CONTROL)

2 systems (Variable Speed Control and Pump Torque Control) work together to improve efficiency while maintaining productivity. The system reduces the engine speed and adjusts the pump torque according to work conditions.





In your profession, you need equipment you can depend on. At Develon, we put durability and reliability at the core of our machines' development. Our materials and structures undergo stringent testing for strength and resilience under the most extreme conditions.

DESIGNED FOR LONG-TERM, ALL-ROUND, HEAVY-DUTY PERFORMANCE

EXTRA-STRONG X CHASSIS

Designed using finite element analysis and 3D computer simulation, the X shaped undercarriage ensures optimum structural integrity and durability.

UNDERCARRIAGE DURABILITY

The undercarriage is specially designed for heavy-duty applications, like mountains with rocky ground features. 3ot-class undercarriage components. Chains, rollers, sprocket, shoes and the chassis itself are oversized to increase lifetime in the most abrasive conditions.

- The chain is composed of sealed, self-lubricating links for long-term dependability. Chains and track rollers are lubricated for life
- For improved protection, alignment and performance, we propose as option a full-length track guard
- The track spring and idler are joined for long-lasting performance and easy maintenance
- Cast steel heavy-duty sprockets guarantee the highest resistance

STRENGTHENED BOOM AND ARM

During the development of our machines, we use intensive testing to calculate the best load distribution throughout the boom structure.

Combined with thicker material, this means that element fatigue is limited and both reliability and component life are increased. To better protect the base of the arm, reinforced bars have been added and the arm center and end boss have been strengthened.


ADVANCED FILTRATION

- Fuel filters and water separator: a filter-type high-performance water separator effectively captures moisture in the fuel, reducing impurities and helping minimize any fuel-related issues. Pre-filters and dual main filters as standard achieve a high degree of purity that minimizes fuel system failures.
- Cyclonic air pre-cleaner: air filter life and engine efficiency are directly related to the amount of debris ingested through the engine's air intake. Therefore, a cyclonic air pre-cleaner (as standard) is the first stage of an air intake system that prevents the majority of heavier-than-air particles from entering. Selfcleaning and maintenance-free, the system is able to expel all types of mixed debris, including mud, snow, rain, leaves, sawdust, chaff, etc.

PIN AND BUSHING ADVANCED TECHNOLOGY

Highly lubricated metal is used for the boom pivot to increase the component's lifetime and lengthen greasing intervals. The bucket pivot features EM (Enhanced Macrosurface) bushings. These have a tailored surface pattern and self-lubricating coating for optimized greasing and more efficient debris removal. Ultra-hard wear-resistant discs and bucket pivot polymer shims increase durability even more.







OPERATING IN HIGH COMFORT

BEST-IN-CLASS OPERATOR ENVIRONMENT

The DX245NHD-7 and DX235LC-7 are designed to provide you with the best possible working conditions. The sophisticated state-of-the-art ROPS cab is pressurized and ISO-certified for your safety. A high-quality heated seat (and even seat cooling available as an option) with air suspension provides maximum operator comfort.

UNRIVALLED COMFORT

Comfortably seated, you benefit from a clear all-round view of the work site and have easy access to several storage compartments. Pedals, joysticks and armrests have all been designed for operator comfort and efficiency. Noise and vibration levels are remarkably low, and the effectiveness of the air conditioning and automatic climate control has been increased significantly. These features allow you to continue working for hours on end without feeling tired.

Finally, thanks to the hands-free system, you won't miss any important call, and you'll stay available to your customers, as you operate the machine.

CAB SUSPENSION

The cab's suspension system (CabSus mount) dampens vibrations and provides outstanding protection against impact. This system absorbs shocks and vibrations much more effectively than a conventional silentblock suspension system.

DEVELON SMART TOUCH

The wide 8" touchscreen provides easy scrolling through the different menus, including power settings and auxiliary hydraulics settings. It also allows you to connect a Bluetooth device or listen to your favorite radio station.

360° ALL-AROUND VIEW CAMERA (AVM) SYSTEM (OPTION)

The 360° all-around view camera (AVM) system gives you full view of the machine's surroundings.





The ergonomic controls, the easy-to-view color monitor, and Develon Smart Touch place the machine firmly in your hands.

TOTAL CONTROL IN ALL SIMPLICITY

DYNAMIC POWER MANAGEMENT

- Automatic travel speed range selection (slow/fast)
- Activating the power boost control system increases digging force by 10%
- A 1-touch deceleration button immediately reduces engine speed to low idle
- Auto-idling starts 4 seconds (adjustable) after all controls are returned to neutral – reducing fuel consumption and noise levels in the cab

INTELLIGENT FLOATING BOOM MODE (OPTIONAL)

The "intelligent floating boom" function allows the boom to move up and down freely according to the application:

- Hydraulic breaker setting: during boom down operation, the boom moves down freely under its own weight. The result is reduced shock and vibration and longer breaker service life
- Full float setting: during boom down selection, the boom is allowed to rise and fall as required while the bucket is drawn across the ground

NEW FINE SWING FUNCTION

Another new standard feature is the Fine Swing function. This function minimizes the shaking that a lifted object undergoes at the start or stop of the excavator's swing movement – increasing the safety of nearby workers and preventing damage caused by the object falling from the excavator. When Fine Swing activates, the overrun shuts off, allowing the DX245NHD-7 and and DX235LC-7 to smoothly reach maximum swing speed and removing the shock from the turn reversal at the moment of stopping - resulting in a smooth stop.

4 WORK MODES AND 4 POWER MODES

These modes deliver the needed power, according to your specific application, while minimizing fuel consumption:

- Work modes: 1-way mode, 2-way mode, Digging mode and Lifting mode
 With the 2-way mode, we now have a priority valve on the attachment line to increase the machine's productivity when using an attachment and moving the arm at the same time.
 A new mode is also available: dedicated for tilt rotator use, to maximize precision and minimize back pressure.
- Power modes: Power Plus mode, Power mode, Standard mode, Economy mode

EXPERT FINGERTIP CONTROL

- The new multi-function 8" Develon Smart Touch screen displays all useful information in a visual and intuitive format.
- At a glance, you can check the machine's status and settings to achieve optimal efficiency.
- Develon's unique jog shuttle switch gives you easy and precise control over all machine functions.
- Highly sensitive and low-effort joysticks enable you to work safely, smoothly and confidently.
- The proportional thumb switches on the joysticks can be mounted horizontally or vertically, as the operator prefers, for optimal control of hydraulic attachments.







SIMPLE MAINTENANCE FOR MAXIMUM UPTIME

MAINTENANCE ACCESS MADE SIMPLE

- Large guard rails are installed along with anti-slip steps and plates, for safer, easier access to the whole upper structure.
- The air conditioning filter is placed on the side of the cab for easy access. The filter's cover can be locked and opened with a key.
- A battery cut-off switch makes it easy to disconnect the battery for long-term storage.
- The hour meter display can be easily checked from ground level.
- Shut-off valves have been fitted on the pre-filter piping line and fuel tank drain piping to make servicing easier and prevent pollution from leakage.
- Engine parts can be easily reached via the top and side panels.
- For extra accessibility and servicing convenience, all filters (engine oil filter, fuel pre-filters, fuel filters and pilot filter) are located in the pump compartment.
- An electric transfer pump for initial priming of fuel filters is featured as standard.
- Fine mesh on the side doors and on the cooler itself filters the intake air going to the cooler for better cooling performance and reduced maintenance.

ADBLUE® TANK

Connected to the ECU, sensors in the tank detect low levels of AdBlue® or any other system malfunction. Also equipped with an AdBlue® level indicator during refilling (LED light), to avoid over filling.

CENTRALIZED GREASING POINTS

To make maintenance easier, the greasing points have been centralized. An automatic lubrication system is available as an option.



TECHNICAL SPECIFICATIONS

ENGINE

Designed to deliver superior performance and fuel efficiency, the Develon DLo6P diesel engine fully meets the latest Stage V emission regulations. To optimize machine performance, the engine uses high-pressure fuel injectors, air-to-air inter-cooler and electronic engine controls. 4-Cycle Water-Cooled, Wastegate Turbocharged, Diesel Oxidation Catalyst (DOC), Selective Catalytic Reduction (SCR) and Diesel Particulate Filter (DPF).

Model

Develon DLo6P

No. of cylinders

6

Rated power at 1800 rpm

SAE J1995 129 kW (173 hp) SAE J1349 121 kW (162 hp)

Max. torque at 1400 rpm

77 kgf⋅m

Idle (low - high)

800 [±10] - 1900 [±25] rpm

Displacement

5890 cm3

Bore × stroke

100 mm × 125 mm

Starter

24 V / 6 kW

Batteries - Alternator

2 × 12 V, 100 Ah – 24 V, 100 A

Air filter

Double element air cleaner and pre-filtered Cyclone Turbo dust separator

HYDRAULIC SYSTEM

The e-EPOS (Electronic Power Optimising System) is the brain of the excavator – minimising fuel consumption and optimizing the efficiency of the hydraulic system for all working conditions. To harmonize the operation of the engine and the hydraulics, the e-EPOS is connected to the engine's electronic control unit (ECU) via a data transfer link.

- The hydraulic system enables independent or combined operations
- 2 travel speeds offer either increased torque or high speed
- Cross-sensing pump system for fuel savings
- Auto-deceleration system
- 4 operating modes, 4 power modes
- Flow and pressure control of auxiliary hydraulic circuits from control panel
- Computer-aided pump flow control

Main pumps

 $2 \times \text{variable displacement tandem axial piston pumps}$ Maximum flow at 1800 rpm $2 \times 210.6 \text{ l/min}$

Pilot pump

Gear pump

Maximum flow at 1800 rpm 27 l/min

Relief valve settings

Implement350 kgf/cm²Travel370 kgf/cm²Swing300 kgf/cm²Pilot40 kgf/cm²

UNDERCARRIAGE

Extremely robust construction throughout - made of high-quality, durable materials, with all welded structures designed to limit stresses.

- Track rollers lubricated for life
- Idlers and sprockets fitted with floating seals
- Track shoes made of induction-hardened alloy with triple grouser
- Heat-treated connecting pins
- Hydraulic track adjuster with shock-absorbing tension mechanism

Upper rollers (standard shoe)

2

Lower rollers

DX245NHD-7: 7 / DX235LC-7: 8

Number of links & shoes per side

DX245NHD-7: 44 / DX235LC-7: 49

Link pitch

DX245NHD-7: 216 mm / DX235LC-7: 190 mm

HYDRAULIC CYLINDERS

High-strength steel piston rods and cylinder bodies. Shockabsorbing mechanism fitted in all cylinders for shock-free operation and extended piston life.

Cylinders	Quantity	Bore × rod diameter × stroke (mm)
Boom	2	125 × 85 × 1263
Arm	1	140 × 100 × 1450
Bucket	1	125 × 85 × 1060
Articulated boom	1	150 × 100 × 1300
Arm, articulated boom	1	140 × 100 × 1450

CAB

The air-conditioning and heating systems are integrated for optimal climate control. An automatically-controlled fan supplies the pressurized and filtered cab air, which is distributed throughout the cab from multiple vents.

The heated air suspension, adjustable operator's seat includes a seat belt. The operator can adjust the ergonomic seat and joystick console separately according to his preferences.

A-weighted emission sound pressure level at the operator's position, LpAd (ISO 6396:2008)

Declared: 70 dB(A)
Measured: 69 dB(A)

A-weighted sound power level, LwAd (2000/14/EC)

Declared: 102 dB(A) Measured: 101 dB(A)

SWING MECHANISM

The swing mechanism uses an axial piston motor, driving a 2-stage planetary reduction gear bathed in oil for maximum torque.

- Swing bearing: single-row, shear type ball bearing with induction hardened internal gear
- Internal gear and pinion immersed in lubricant

Maximum swing speed

11.4 rpm

Maximum swing torque

9334 kgf·m

FLUID CAPACITIES

Fuel tank	339 l
Cooling system (radiator)	30.7 l
AdBlue® (DEF) tank	31.5 l
Hydraulic oil tank	200 l
Engine oil	27 l
Swing drive	5 l
Travel device	2 × 4 l

DRIVE

Each track is driven by an independent, high-torque axial piston motor through a planetary reduction gearbox. Two levers / foot pedals guarantee smooth travel with counter-rotation on demand. The track frame protects the travel motor, brake and planetary gears. The multi-disc track brakes are spring-applied and hydraulic released.

Travel speed (low - high)

3.0 - 5.3 km/h

Maximum traction

DX245NHD-7: 31.1 t / DX235LC-7: 29.2 t

Maximum gradeability

35° / 70%

WEIGHT

	Shoe wi	dth (mm)	Machine	weight (t)	Ground pressure (kgf/cm²)		
Undercarriage	NHD	LC	NHD	LC	NHD	LC	
Heavy duty	550 (Std)	-	25.1	-	0.58	-	
	-	600 (Std)	-	23.2	-	0.49	
Triple grouper	-	700	-	23.5	-	0.43	
Triple grouser	-	800	-	23.8	-	0.38	
	-	900	-	24.1	-	0.34	

COMPONENT WEIGHTS

Item		Weight (kg)	Remarks
Upper structure without front		11044	With counterweight
Lauray atyrratura a combly	NHD	7570	550 mm HD shoes
Lower structure assembly	LC	7724	600 mm shoes
Counterweight		5065	
Front assembly		4127	
Mono boom		1461	Including bushing
Articulated boom		1952	
2.4 m arm		568	Including bushing
2.9 m arm		652	

TECHNICAL SPECIFICATIONS

BUCKETS

	Capacity	Width	(mm)					Mono	boon	1					Art	icula	ted bo	om			
Bucket Type	(m³) SAE	With side cutters	W/O side cutters	Weight (kg)	1	Arm 2.40 m		Arm 2.90 m		Arm 2.40 m		Arm 2.90 m		m o m	Arm 2.90 m		Arm 2.40 m			Arm 2.90 m	
Undercar	riage				NHD	LC	NHD	LC	NHD	LC	NHD	LC	NHD	LC	NHD	LC	NHD	LC	NHD	LC	
Shoe wid	th				550	600	550	600	/	800	/	800	550	600	550	600	/	800	/	800	
	0.51	772	722	529	Α	Α	Α	Α	-	Α	-	Α	Α	Α	Α	Α	-	Α	-	Α	
GP -	0.81	1128	1065	654	Α	Α	Α	Α	-	Α	-	Α	Α	Α	Α	Α	-	Α	-	Α	
	0.92	1236	1173	697	Α	Α	Α	Α	-	Α	-	Α	Α	Α	Α	Α	-	Α	-	Α	
GP	1.05	1372	1309	751	Α	Α	В	Α	-	Α	-	Α	Α	Α	В	Α	-	Α	-	Α	
	1.17	1493	1430	809	В	Α	С	Α	-	Α	-	Α	Α	Α	С	Α	-	Α	-	Α	
	1.28	1607	1544	848	С	Α	С	В	-	Α	-	В	В	Α	С	В	-	Α	-	В	
	0.73	928	916	732	Α	Α	Α	Α	-	Α	-	Α	Α	Α	Α	Α	-	Α	-	Α	
	0.90	1130	1064	804	Α	Α	Α	Α	-	Α	-	Α	Α	Α	Α	Α	-	Α	-	Α	
HD	1.07	1286	1220	864	Α	Α	В	Α	-	Α	-	Α	Α	Α	Α	Α	-	Α	-	Α	
	1.24	1438	1372	923	С	Α	С	В	-	Α	-	В	В	Α	D	В	-	Α	-	В	
	1.32	1516	1450	967	С	В	D	В	-	Α	-	В	С	В	D	В	-	В	-	В	

A: Suitable for materials with a density less than or equal to 2100 kg/m $^{\rm 3}$

B: Suitable for materials with a density less than or equal to 1800 $\,\mathrm{kg}/\mathrm{m}^3$

C: Suitable for materials with a density less than or equal to 1500 kg/m³ D: Suitable for materials with a density less than or equal to 1200 kg/m³

Based on ISO 10567 and SAE J296, arm length without quick-coupler. For reference only.

DEVELON BUCKETS

4 More. More choice - More durable - More strength - More performance!

General Construction Bucket



The General purpose bucket is designed for digging and re-handling soft to medium materials (e.g. materials with low wear characteristics such as top-soil, loam, coal).

Heavy Construction Bucket



The Heavy duty bucket is designed for mass excavations in dense materials such as hard packed clay, shot limestone, limited rock content and gravel.

Severe Mining Bucket



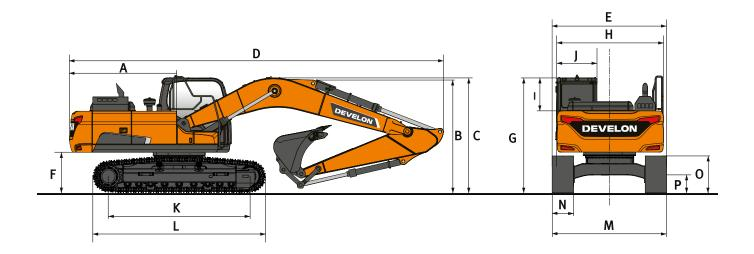
The Severe duty bucket is designed for durability in digging compact materials like loose or blasted rock, hard packed clay and stone.

X-treme Mining Bucket



The X-treme duty bucket is designed as a long-life version of the Severe duty bucket for digging in the most abrasive materials.

DIMENSIONS

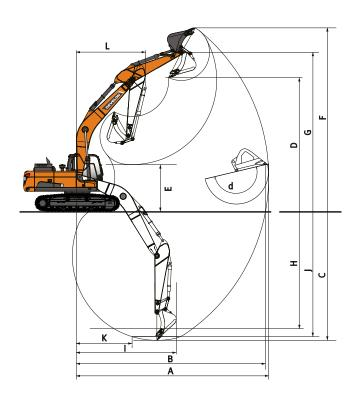


DIMENSIONS

	Unit		Mono boom		Articula	ted boom
Boom length	mm		5700		58	
Arm length	mm	2400	2900	2900	2400	2900
Bucket capacity	m³	1.05	0.92	1.05	0.92	0.81
Undercarriage (track + grouser)	-	NHD+TG	NHD+TG	LC+TG	NHD+TG	NHD+TG
A Tail swing radius	mm	2815	2815	2815	2815	2815
B Shipping height (boom)	mm	2993	2865	2854	3120	3095
C Shipping height (hose)	mm	3160	3006	3004	3120	3095
D Shipping length	mm	9566	9522	9532	9720	9716
E Shipping width	mm	2540	2540	2990	2540	2540
F Counterweight clearance *	mm	1112.5	1112.5	1066	1112.5	1112.5
G Height over cab	mm	2190	2190	2139	2190	2190
H House width	mm	2540	2540	2540	2540	2540
I Cab height above house	mm	840	840	840	840	840
J Cab width	mm	1010	1010	1010	1010	1010
K Tumbler distance	mm	3610	3610	3650	3610	3610
L Track length	mm	4456	4456	4394	4456	4456
M Undercarriage width	mm	2540	2540	2990	2540	2540
N Shoe width std.	mm	550	550	600	550	550
O Track height *	mm	964	942	883	942	942
P Ground clearance *	mm	494	494	450.5	494	494

^{*:} without grouser

WORKING RANGE



WORKING RANGE

	Unit	Mono	boom	Articulat	ted boom	
Boom length	mm	57	700	5850		
Arm length	mm	2400	2900	2400	2900	
Bucket capacity	m³	1.05	0.92	0.92	0.81	
A Max. digging reach	mm	9465	9895	9720	10165	
B Max. digging reach (ground)	mm	9285	9715	9540	9990	
C Max. digging depth	mm	6095	6595	5995	6470	
D Max. loading height	mm	6685	6825	8110	8440	
E Min. loading height	mm	2995	2490	4005	3400	
F Max. digging height	mm	9450	9555	11040	11355	
G Max. bucket pin height	mm	8150	8290	9580	9905	
H Max. vertical wall depth	mm	5380	5635	4970	5365	
I Max. radius vertical	mm	6025	6380	6355	6025	
J Max. digging depth (8'level)	mm	5880	6405	5800	6455	
K Min. radius 8'level	mm	2840	2820	2050	1710	
L Min. swing radius	mm	3575	3560	2790	2635	
d Bucket angle	0	17	177	177	177	

DIGGING FORCES (ISO)

	Unit	Mono	boom	Articula	ted boom		
Boom length	mm	57	700	5850			
Arm length	mm	2400	2900	2400	2900		
Bucket capacity	m³	1.05	0.92	0.92	0.81		
BUCKET (Normal/Press. Up)	ton	15.6 / 16.5	15.6 / 16.5	15.6 / 16.5	15.6 / 16.5		
ARM (Normal/Press. Up)	ton	12.7 / 13.4	10.9 / 11.5	12.7 / 13.4	10.9 / 11.5		

LIFTING CAPACITIES DX245NHD-7

MONO BOOM • W/O BUCKET

(UNIT: 1000 KG)

A	1.5	1.5 M		m	4.5	m	6.0	m	7.5	m	Max. reach		
В	"	(He	<u>B</u>	(He	<u> </u>	(- E	<u> </u>	(⊒•	ē .	(- e	ů	(- -0	A
ono boor	m 5.70 m • A	rm 2.40 m •	Shoe 550 m	m • Counter	weight 5.0 t								
7.5 m											6.26 *	5.98	5.65
6.0 m							6.33 *	5.47			5.74 *	4.42	6.84
4.5 m					8.11 *	8.09	6.82 *	5.31	6.07 *	3.78	5.61 *	3.73	7.56
3.0 m					10.00 *	7.54	7.63 *	5.08	6.54 *	3.70	5.74 *	3.41	7.93
1.5 m					11.48 *	7.11	8.39 *	4.87	6.45	3.61	5.87	3.30	8.00
o.o m					11.93 *	6.93	8.78	4.73	6.38	3.55	6.06	3.38	7.78
-1.5 m			11.14 *	11.14 *	11.48 *	6.91	8.59 *	4.70			6.69	3.71	7.25
-3.0 m			13.52 *	13.03	10.09 *	7.02	7.40 *	4.79			6.74 *	4.50	6.32
-4.5 m					6.74 *	6.74 *					6.08 *	6.08 *	4.77
ono boor 7.5 m	m 5.70 m • A	rm 2.90 m •	Shoe 550 m	m • Counter	weight 5.0 t		5.31 *	5.31 *			4.55 *	4.55 *	6.23
6.0 m							5.79 *	5.55			4.25 *	4.02	7.33
4.5 m							6.36 *	5.39	5.88 *	3.84	4.19 *	3.45	8.00
3.0 m					9.31 *	7.69	7.24 *	5.14	6.24 *	3.73	4.31 *	3.17	8.35
1.5 m					11.03 *	7.20	8.11 *	4.90	6.46	3.61	4.60 *	3.07	8.42
o.o m			6.48 *	6.48 *	11.83 *	6.94	8.67 *	4.73	6.36	3.53	5.12 *	3.13	8.22
-1.5 m	7.09 *	7.09 *	11.21 *	11.21 *	11.71 *	6.87	8.69 *	4.67	6.33	3.50	6.07 *	3.39	7.71
-3.0 m	12.08 *	12.08 *	14.85 *	12.85	10.68 *	6.94	7.94 *	4.71			6.55 *	4.00	6.85
_	1		11.28 *	11.28 *	8.24 *	7.16		· · · · · · · · · · · · · · · · · · ·	i		6.36 *		

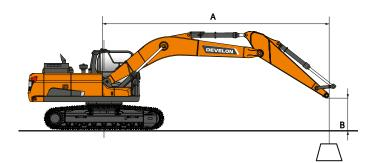
ARTICULATED BOOM • W/O BUCKET

(UNIT: 1000 KG)

9.0 m	7.92 *	7.92 *									7.75 *	7.75 *	4.04
8.o m	8.44 *	8.44 *	7.74 *	7.26							6.46 *	6.21	5.47
7.0 m	7.89 *	7.89 *	7.55 *	7.30	6.66 *	5.43					5.87 *	4.80	6.4
6.0 m	8.06 *	8.06 *	7.78 *	7.19	6.66 *	5.41	5.92 *	4.20			5.57 *	4.05	7.13
5.0 m	10.53 *	9.75	8.38 *	6.96	6.92 *	5.30	5.93 *	4.17			5.42 *	3.61	7.63
4.0 m	12.05 *	9.18	9.41 *	6.67	7-37 *	5.13	6.11 *	4.09			5.34 *	3.32	7.97
3.0 m			10.24 *	6.36	7.97 *	4.95	6.38 *	3.98	5.38 *	3.27	5.26 *	3.15	8.18
2.0 m			10.53 *	6.08	8.65 *	4.78	6.67 *	3.88	5.49 *	3.22	5.28 *	3.07	8.2
1.0 m			10.43 *	5.90	8.63 *	4.65	6.95 *	3.8	5.60 *	3.17	5.38 *	3.07	8.2
o.o m			9.92 *	5.80	8.29 *	4.57	6.94 *	3.74	5.53 *	3.16	5.45 *	3.14	8.0
-1.0 m	10.38 *	7.91	9.04 *	5.78	7.62 *	4.54	6.28 *	3.73			5.04 *	3.31	7.73
2.0 m	8.72 *	7.99	7.75 *	5.82	6.54 *	4.57	5.09 *	3.77			4.46 *	3.61	7.28
-3.0 m			5.96 *	5.91	4.83 *	4.65					3.87 *	3.87 *	6.5

Articulated boom 5.85 m • Arm 2.90 m • Shoe 550 mm • Counterweight 5.0 t

9.0 m			6.88 *	6.88 *									5.25 *	5.25 *	4.89
8.0 m					6.53 *	6.53 *	5.09 *	5.09 *					4.59 *	4.59 *	6.12
7.0 m					6.55 *	6.55 *	6.20 *	5.56					4.25 *	4.25 *	7.00
6.0 m			6.34 *	6.34 *	6.77 *	6.77 *	6.28 *	5.51	5.54 *	4.29			4.08 *	3.68	7.64
5.0 m	7.22 *	7.22 *	7.63 *	7.63 *	7.74 *	7.11	6.54 *	5.39	5.63 *	4.24	4.64 *	3.39	3.99 *	3.31	8.10
4.0 m			11.38 *	9.45	8.70 *	6.81	6.97 *	5.21	5.83 *	4.14	5.05 *	3.36	3.98 *	3.07	8.43
3.0 m			12.57 *	8.84	9.94 *	6.48	7.56 *	5.02	6.12 *	4.02	5.17 *	3.29	4.04 *	2.92	8.62
2.0 m			13.25 *	8.32	10.39 *	6.18	8.25 *	4.83	6.44 *	3.90	5.31 *	3.23	4.16 *	2.85	8.70
1.0 m			10.90 *	8.01	10.49 *	5.95	8.65 *	4.68	6.75 *	3.80	5.46 *	3.17	4.35 *	2.84	8.65
o.o m			11.76 *	7.88	10.20 *	5.81	8.46 *	4.57	6.94	3.73	5.56 *	3.13	4.64 *	2.89	8.49
-1.0 m	7.84 *	7.84 *	11.35 *	7.85	9.52 *	5.75	7.96 *	4.51	6.64 *	3.69	5.32 *	3.12	4.95 *	3.03	8.20
-2.0 m	10.82 *	10.82 *	9.85 *	7.90	8.45 *	5.76	7.10 *	4.51	5.80 *	3.70			4.51 *	3.27	7.77
-3.0 m			7.91 *	7.91 *	6.92 *	5.82	5.76 *	4.56	4.28 *	3.77			3.86 *	3.67	7.18



- : Rating over front.
- : Rating over side or 360°.
- 1. Lifting capacities are in compliance with ISO 10567:2007(E).
- ${\bf 2.}$ The load point is at the end of the arm.
- 3. * = The nominal loads are based on hydraulic capacity.
- 4. The nominal loads shown do not exceed 75% of tipping loads or 87% of hydraulic lifting capacity.
- $5. For \ lifting \ capacity \ with \ bucket, \ simply \ subtract \ the \ actual \ weight \ of \ the \ bucket \ from \ the \ values.$
- $6. The \ configurations \ indicated \ do \ not \ necessarily \ reflect \ the \ standard \ equipment \ of \ the \ machine.$

LIFTING CAPACITIES DX235LC-7

4.5 m

8.08 *

6.0 m

(40

6.02

5.86

6.32 *

6.81 *

7.5 m

4.15

5.99 *

3.0 m

Mono boom 5.70 m • Arm 2.40 m • Shoe 600 mm • Counterweight 5.0 t

MONO BOOM • W/O BUCKET

A

7.5 m

6.0 m

4.5 m

4.5 m					8.08 *	8.08 *	6.81 *	5.86	5.99 *	4.15	5.61 *	4.11	7.55
3.0 m					9.96 *	8.48	7.62 *	5.63	6.17	4.07	5.67	3.75	7.92
1.5 M					11.46 *	8.02	8.38 *	5.40	6.06	3.97	5.51	3.63	8.00
0.0 m					11.93 *	7.82	8.26	5.26	5.99	3.91	5.68	3.72	7.79
-1.5 m			10.98 *	10.98 *	11.50 *	7.80	8.22	5.22	3-77	3.7-	6.27	4.08	7.27
-3.0 m			13.58 *	13.58 *	10.13 *	7.92	7.44 *	5.31			6.74 *	4.96	6.35
			15.50	15.50	6.86 *	6.86 *	7-44	2.21			6.11 *	6.11 *	4.81
-4.5 m	_				•						0.11	0.11	1 4.01
	m 5.70 m • A	rm 2.90 m •	Shoe 600 m	m • Counte	rweight 5.0 t						1		1 .
7.5 M							5.24 *	5.24 *			4.56 *	4.56 *	6.21
6.0 m							5.79 *	5.79 *			4.25 *	4.25 *	7.31
4.5 m							6.35 *	5.94	5.87 *	4.21	4.19 *	3.79	7.99
3.0 m					9.27 *	8.65	7.23 *	5.69	6.20	4.10	4.30 *	3.48	8.35
1.5 M					11.00 *	8.12	8.10 *	5.44	6.07	3.98	4.59 *	3.37	8.42
0.0 m			6.40 *	6.40 *	11.83 *	7.84	8.27	5.26	5.97	3.89	5.11 *	3.44	8.22
-1.5 M	6.99 *	6.99 *	11.10 *	11.10 *	11.72 *	7.76	8.18	5.19	5.94	3.86	5.71	3.72	7.73
-3.0 m	11.97 *	11.97 *	14.90 *	14.90 *	10.71 *	7.83	7.97 *	5.23			6.55 *	4.40	6.87
-4.5 m			11.37 *	11.37 *	8.31 *	8.06					6.38 *	6.12	5.49
Mono boor	m 5.70 m • A	rm 2.90 m •	Shoe 900 m	m • Counte	rweight 5.0 t								
7.5 m							5.24 *	5.24 *			4.56 *	4.56 *	6.21
6.0 m							5.79 *	5.79 *			4.25 *	4.25 *	7.31
4.5 m							6.35 *	6.12	5.87 *	4.34	4.19 *	3.92	7.99
3.0 m					9.27 *	8.91	7.23 *	5.87	6.23 *	4.24	4.30 *	3.60	8.35
1.5 m					11.00 *	8.38	8.10 *	5.62	6.28	4.12	4.59 *	3.49	8.42
0.0 m			6.40 *	6.40 *	11.83 *	8.10	8.56	5.44	6.18	4.02	5.11 *	3.56	8.22
		6.99 *	11.10 *	11.10 *	11.72 *	8.02	8.47	5.37	6.16	4.00	5.91	3.85	7.73
-1.5 m	1 6.00 ^							رر.ر	0.10	4,00		J. U	1.13
-1.5 M	6.99 *					 		E //1			6 = = *	/ EE	6.87
-3.0 m -4.5 m	11.97 *	11.97 *	14.90 * 11.37 *	14.90 * 11.37 *	10.71 * 8.31 *	8.09 8.31 *	7.97 *	5.41			6.55 *	4.55 6.32	6.8 ₇ 5.49
-3.0 m -4.5 m	JLATED I	11.97 * BOOM •	14.90 * 11.37 *	14.90 * 11.37 *	10.71 *	8.09 8.31 *	7.97 *	5.41	7.5 m		6.38 *	(UNIT: 1	
-3.0 m -4.5 m ARTICU	JLATED I	11.97 * BOOM •	14.90 * 11.37 * W/O BU	14.90 * 11.37 * JCKET 4.5 m	10.71 * 8.31 *	8.09 8.31 *	7.97 * m		7.5 m		6.38 *	6.32 (UNIT: 1	5.49
-3.0 m -4.5 m	JLATED I	11.97 * BOOM •	14.90 * 11.37 *	14.90 * 11.37 * JCKET 4.5 m	10.71 *	8.09 8.31 *	7.97 *	5.41	7.5 m		6.38 *	(UNIT: 1	5.49
-3.0 m -4.5 m ARTICU A B	JLATED I	11.97 * BOOM •	14.90 * 11.37 * W/O BU	14.90 * 11.37 * JCKET 4.5 m	10.71 * 8.31 *	8.09 8.31 *	7.97 * m				6.38 *	6.32 (UNIT: 1	5.49
-3.0 m -4.5 m ARTICL A B Articulated	JLATED I	11.97 * BOOM •	14.90 * 11.37 * W/O BU	14.90 * 11.37 * JCKET 4.5 m	10.71 * 8.31 *	8.09 8.31 *	7.97 * m				M. M	6.32 (UNIT: 1	5.49 1000 KG A
-3.0 m -4.5 m ARTICU A B Articulated 9.0 m 7.5 m	JLATED I	11.97 * BOOM •	14.90 * 11.37 * W/O BU	14.90 * 11.37 * JCKET 4.5 m	10.71 * 8.31 * Counterweight	8.09 8.31 *	7.97 * m			(M	(UNIT: 1	5.49
-3.0 m -4.5 m ARTICL A B Articulated	JLATED I	11.97 * BOOM •	14.90 * 11.37 * W/O BL o m • Shoe a 8.11 8.33	14.90 * 11.37 * JCKET 4.5 m 600 mm • (10.71* 8.31* Counterweight 8.11* 8.33*	8.09 8.31 * 6.0	7.97 * m	ď	(E)a	(7.81 * 6.13 * 5.57 *	6.32 (UNIT: 'ax. reach (3.6) (3.7) (3.1) (3.1) (4.1) (4.4)	5.49 1000 KG A 3.99 5.97 7.12
-3.0 m -4.5 m ARTICL A B Articulater 9.0 m 7.5 m 6.0 m 4.5 m	JLATED I	11.97 * BOOM •	14.90 * 11.37 * W/O BU o m • Shoe 6 8.11 8.33 10.6	14.90 * 11.37 * JCKET 4.5 m * 3 * 94 *	10.71* 8.31* Counterweigl 8.11* 8.33* 8.96	6.09 8.31 *	7.97 * m 5.98 5.79	5.61*	4.09	<u> </u>	7.81 * 6.33 * 5.57 * 5.39 *	6.32 (UNIT: 'ax. reach (140) 7.81 * 5.99 4.49 3.81	5.49 1000 KG A 3.99 5.97 7.12 7.81
-3.0 m -4.5 m ARTICU A B Articulatee 9.0 m 7.5 m 6.0 m 4.5 m 3.0 m	JLATED I	11.97 * BOOM •	14.90 * 11.37 * W/O BU o m • Shoe o 8.11 8.33 10.6 11.4	14.90 * 11.37 * JCKET 4.5 m 600 mm • (10.71* 8.31* Counterweight 8.11* 8.33* 8.96 8.29	6.0 8.31 * 6.0 1t 5.0 t	7.97 * m 5.98 5.79 5.51	5.61* 5.82*	4.09 3.98	1	7.81 * 5.57 * 5.39 * 5.26 *	6.32 (UNIT: ' ax. reach 7.81 * 5.99 4.49 3.81 3.81 3.49	5.49 1000 KG A 3.99 5.97 7.12 7.81 8.17
-3.0 m -4.5 m ARTICL A B Articulater 9.0 m 7.5 m 6.0 m 4.5 m	JLATED I	11.97 * BOOM •	14.90 * 11.37 * W/O BU o m • Shoe 6 8.11 8.33 10.0 11.4 11.7	14.90 * 11.37 * ICKET 4.5 m 600 mm • (* 3 * 94 * 3 * 4 *	10.71* 8.31* Counterweigl 8.11* 8.33* 8.96	6.09 8.31 *	7.97 * m 5.98 5.79	5.61*	4.09	1	7.81 * 6.33 * 5.57 * 5.39 *	6.32 (UNIT: 'ax. reach (140) 7.81 * 5.99 4.49 3.81	3.99 5.97 7.12 7.81 8.17 8.25
-3.0 m -4.5 m ARTICU A B Articulatee 9.0 m 7.5 m 6.0 m 4.5 m 3.0 m	JLATED I	11.97 * BOOM • 3.0 m Me m • Arm 2.4	14.90 * 11.37 * W/O BU o m • Shoe (8.11 8.3; 10.0 11.4 11.7 10.8	14.90 * 11.37 * ICKET 4.5 m 600 mm • (* 3 * 04 * 3 * 4 * 87 *	10.71* 8.31* Counterweight 8.11* 8.33* 8.96 8.29	6.0 8.31 * 6.0 1t 5.0 t	7.97 * ** ** ** ** ** ** ** ** **	5.61* 5.82*	4.09 3.98	£	7.81 * 5.57 * 5.39 * 5.26 *	6.32 (UNIT: ' ax. reach 7.81 * 5.99 4.49 3.81 3.81 3.49	5.49 1000 KG A 3.99 5.97 7.12 7.81 8.17
-3.0 m -4.5 m ARTICU A B Articulate 9.0 m 7.5 m 6.0 m 4.5 m 3.0 m 1.5 m	JLATED I	11.97 * BOOM •	14.90 * 11.37 * W/O BU o m • Shoe 6 8.11 8.3; 10.6 11.4 11.7 10.6	14.90 * 11.37 * ICKET 4.5 m 600 mm • (* 3 * 04 * 3 * 4 * 77 * 2 *	10.71* 8.31* Counterweigl 8.11* 8.33* 8.96 8.29 7.79 7.60 7.61	6.0 8.31 * 6.0 1.5.0 t 6.66 * 7.11 * 7.95 * 8.33	7.97 * m 5.98 5.79 5.51 5.26	5.61* 5.82* 6.00	4.09 3.98 3.87	t t t t t t t t t t t t t t t t t t t	M 7.81 * 5.13 * 5.57 * 5.26 * 5.22	(UNIT: 1	3.99 5.97 7.12 7.81 8.17 8.25
-3.0 m -4.5 m ARTICU A B Articulated 9.0 m 7.5 m 6.0 m 4.5 m 3.0 m 1.5 m 0.0 m	JLATED I	11.97 * BOOM • 3.0 m Me m • Arm 2.4	14.90 * 11.37 * W/O BU o m • Shoe (8.11 8.3; 10.0 11.4 11.7 10.8	14.90 * 11.37 * ICKET 4.5 m 600 mm • (* 3 * 04 * 3 * 4 * 77 * 2 *	10.71* 8.31* Counterweigl 8.11* 8.33* 8.396 8.29 7.79 7.60	8.09 8.31 * 6.0 1t 5.0 t 6.66 * 7.11 * 7.95 * 8.33 8.17	7.97 * ** ** ** ** ** ** ** ** **	5.61* 5.82* 6.00 5.92	4.09 3.98 3.87 3.80			6.32 (UNIT: ax. reach 7.81* 5.99 4.49 3.81 3.49 3.38 3.47	3.99 5.97 7.12 7.81 8.17 8.25 8.05
-3.0 m -4.5 m ARTICU A B Articulate 9.0 m 7.5 m 6.0 m 4.5 m 3.0 m 1.5 m 0.0 m -1.5 m -3.0 m	JLATED I	11.97 * BOOM • 3.0 m Me m • Arm 2.4	14.90 * 11.37 * W/O BU o m • Shoe 6 8.11 8.33 10.6 11.4 11.7 10.8 9.12 6.42	14.90 * 11.37 * ICKET 4.5 m 600 mm • (* 3 * 94 * 3 * 4 * 37 * 2 * 2 *	10.71* 8.31* Counterweight 8.11* 8.33* 8.96 8.29 7.79 7.60 7.61 6.42*	6.0 6.0 1.1 5.0 t 6.66 * 7.11 * 7.95 * 8.33 8.17 7.17 * 4.89 *	7.97 * 5.98 5.79 5.51 5.26 5.11 5.08	5.61* 5.82* 6.00 5.92	4.09 3.98 3.87 3.80			6.32 (UNIT: ax. reach 7.81 * 5.99 4.49 3.81 3.49 3.38 3.47 3.80	3.99 5.97 7.12 7.81 8.17 8.25 8.05 7.54
-3.0 m -4.5 m ARTICU A B Articulate 9.0 m 7.5 m 6.0 m 4.5 m 3.0 m 1.5 m 0.0 m -1.5 m -3.0 m	JLATED I	11.97 * BOOM • 3.0 m Ge m • Arm 2.4	14.90 * 11.37 * W/O BU o m • Shoe 6 8.11 8.33 10.6 11.4 11.7 10.8 9.12 6.42	14.90 * 11.37 * ICKET 4.5 m 600 mm • (* 3 * 94 * 3 * 4 * 37 * 2 * 2 * 600 mm • (10.71* 8.31* Counterweight 8.11* 8.33* 8.96 8.29 7.79 7.60 7.61 6.42*	6.0 6.0 1.1 5.0 t 6.66 * 7.11 * 7.95 * 8.33 8.17 7.17 * 4.89 *	7.97 * 5.98 5.79 5.51 5.26 5.11 5.08	5.61* 5.82* 6.00 5.92	4.09 3.98 3.87 3.80			6.32 (UNIT: ax. reach 7.81 * 5.99 4.49 3.81 3.49 3.38 3.47 3.80	3.99 5.97 7.12 7.81 8.17 8.25 8.05 7.54
-3.0 m -4.5 m ARTICU A B Articulate 9.0 m 7.5 m 6.0 m 4.5 m 3.0 m 1.5 m 0.0 m -1.5 m -3.0 m Articulate 9.0 m	JLATED I	11.97 * BOOM • 3.0 m Ge m • Arm 2.4	W/O BU w/O BU so m • Shoe 6 8.11 8.31 10.6 11.4 11.7 10.8 9.12 6.44 o m • Shoe	14.90 * 11.37 * ICKET 4.5 m 600 mm • (* 3 * 94 * 33 * 4 * 37 * 2 * 600 mm • (4 *	10.71* 8.31* Counterweigl 8.11* 8.33* 8.896 8.29 7.79 7.60 7.61 6.42* Counterweig	6.0 6.0 1.1 5.0 t 6.66 * 7.11 * 7.95 * 8.33 8.17 7.17 * 4.89 *	7.97 * 5.98 5.79 5.51 5.26 5.11 5.08	5.61* 5.82* 6.00 5.92	4.09 3.98 3.87 3.80			6.32 (UNIT: ** 7.81 ** 5.99 4.49 3.81 3.49 3.38 3.47 3.80 3.84 **	3.99 5.97 7.12 7.81 8.17 8.25 8.05 7.54 6.58
-3.0 m -4.5 m ARTICU A B Articulatee 9.0 m 7.5 m 4.5 m 3.0 m 1.5 m 0.0 m -1.5 m -3.0 m Articulatee	JLATED I	11.97 * BOOM • 3.0 m Ge m • Arm 2.4	14.90 * 11.37 * W/O BU o m • Shoe 6 8.11 8.3; 10.6 11.4 11.7 10.8 9.12 6.4; o m • Shoe	14.90 * 11.37 * ICKET 4.5 m 600 mm • (* 3 * 2 * 600 mm • (4 * 2 * 600 mm • (4 * 2 *	10.71* 8.31* Counterweigl 8.11* 8.33* 8.96 8.29 7.79 7.60 7.61 6.42* Counterweig	6.0 6.0 1.1 5.0 t 6.66 * 7.11 * 7.95 * 8.33 8.17 7.17 * 4.89 * ht 5.0 t	7.97 * 5.98 5.79 5.51 5.26 5.11 5.08 4.89 *	5.61 * 5.82 * 6.00 5.92 4.91 *	4.09 3.98 3.87 3.80 3.82		6.38 * M 7.81 * 6.33 * 6.33 * 6.57 * 6.52 * 6.22 * 6.38 * 4.80 * 3.84 *	6.32 (UNIT: ax. reach 7.81 * 5.99 4.49 3.81 3.49 3.38 3.47 3.80 3.84 * 5.28 * 4.41 *	3.99 5.97 7.12 7.81 8.17 8.25 8.05 7.54 6.58
-3.0 m -4.5 m ARTICL A B Articulated 9.0 m 7.5 m 6.0 m 4.5 m 0.0 m -1.5 m -3.0 m Articulated 9.0 m 7.5 m 6.0 m	JLATED I d boom 5.85 8.89 *	BOOM • 3.0 m m • Arm 2.4 8.89 *	14.90 * 11.37 * W/O BU o m • Shoe 6 8.11 8.3; 10.6 11.4 11.7 10.8 9.12 6.4; o m • Shoe	14.90 * 11.37 * ICKET 4.5 m 600 mm • (* 3 * 04 * 37 * 2 * 2 * 600 mm • (4 * 2 * 3 *	10.71* 8.31* Counterweigl 8.11* 8.33* 8.396 8.29 7.79 7.60 7.61 6.42* Counterweig 6.24* 6.52* 6.58*	8.09 8.31 * 6.0 6.66 * 7.11 * 7.95 * 8.33 8.17 7.17 * 4.89 * ht 5.0 t	7.97 * 5.98 5.79 5.51 5.26 5.11 5.08 4.89 *	5.61* 5.82* 6.00 5.92 4.91*	4.09 3.98 3.87 3.80 3.82		M	6.32 (UNIT: ax. reach 7.81* 5.99 4.49 3.81 3.49 3.38 3.47 3.80 3.84* 5.28* 4.41* 4.07	3.99 5.97 7.12 7.81 8.17 8.25 8.05 7.54 6.58
-3.0 m -4.5 m ARTICL A B Articulated 9.0 m 7.5 m 6.0 m 4.5 m 3.0 m 1.5 m 0.0 m -3.0 m -3.0 m Articulated 9.0 m	JLATED I	11.97 * BOOM • 3.0 m Ge m • Arm 2.4	## 14.90 * 11.37 * W/O BU o m • Shoe 6 8.11 8.3; 10.6 11.4 11.7 10.8 9.12 6.4; o m • Shoe 6.22 6.55 6.55 * 9.00	14.90 * 11.37 * JCKET 4.5 m 600 mm • (* 3 * 24 * 37 * 22 * 600 mm • (4 * 2 * 3 * 6 *	10.71* 8.31* Counterweigl 8.11* 8.33* 8.96 8.29 7.79 7.60 7.61 6.42* Counterweig 6.24* 6.52* 6.52* 6.58* 9.06*	6.0 6.66 * 7.11 * 7.95 * 8.33 8.17 4.89 * ht 5.0 t	7.97 * 5.98 5.79 5.51 5.26 5.11 5.08 4.89 *	5.61* 5.82* 6.00 5.92 4.91*	4.09 3.98 3.87 3.80 3.82 4.20 4.15		7.81 * 6.13 * 5.57 * 5.26 * 5.22 5.38 4.80 * 3.84 * 5.28 * 4.41 * 4.08 * 3.98 * 5.98 * 6.38 *	7.81 * 5.99 4.49 3.81 3.49 3.38 3.47 3.80 3.84 * 5.28 * 4.41 * 4.07 3.51	3.99 5.97 7.12 7.81 8.17 8.25 8.05 7.54 6.58
-3.0 m -4.5 m ARTICL A B Articulate 9.0 m 7.5 m 4.5 m 3.0 m 1.5 m -1.5 m -3.0 m Articulate 9.0 m 7.5 m 3.0 m 1.5 m 3.0 m 3.0 m 1.5 m 3.0 m 3.0 m	JLATED I d boom 5.85 8.89 *	BOOM • 3.0 m m • Arm 2.4 8.89 *	14.90 * 11.37 * W/O BU o m • Shoe 6 8.11 8.33 10.6 11.4 11.7 10.8 9.112 6.42 o m • Shoe 6.22 6.55 6.55 6.55	14.90 * 11.37 * ICKET 4.5 m 600 mm • (.* 3 * 24 * 3 * 4 * 22 * 600 mm • (4 * 2 * 3 * 6 * 15 *	10.71* 8.31* Counterweigl 8.11* 8.33* 8.96 8.29 7.79 7.60 6.642* Counterweig 6.24* 6.52* 6.58* 9.06* 8.48	6.0 6.66 * 7.11 * 7.95 * 8.33 8.17 7.17 * 4.89 * ht 5.0 t	7.97 * 5.98 5.79 5.51 5.26 5.11 5.08 4.89 *	5.61* 5.82* 6.00 5.92 4.91* 4.73* 5.33* 5.59*	4.09 3.98 3.87 3.80 3.82 4.20 4.15 4.02		7.81 * 6.13 * 5.26 * 5.22 5.38 4.80 * 3.84 * 5.28 * 4.41 * 4.08 * 3.98 * 4.04 * 4.04 *	7.81 * 5.99 4.49 3.38 3.47 3.80 3.84 * 5.28 * 4.41 * 4.07 3.51 3.23	3.99 5.97 7.12 7.81 8.17 8.25 8.05 7.54 6.58 4.84 6.56 7.62 8.27 8.62
-3.0 m -4.5 m ARTICL A B Articulate 9.0 m 7.5 m 6.0 m 4.5 m 3.0 m 1.5 m -3.0 m 7.5 m 6.0 m 4.5 m 3.0 m 1.5 m -3.0 m 1.5 m -3.0 m	JLATED I d boom 5.85 8.89 *	BOOM • 3.0 m m • Arm 2.4 8.89 *	14.90 * 11.37 * W/O BU o m • Shoe 6 8.11 8.3; 10.6 11.4 11.7 10.8 9.12 6.4; o m • Shoe 6.2, 6.5; 6.5; * 9.00 11.0 11.7	14.90 * 11.37 * ICKET 4.5 m 600 mm • (* 3 * 94 * 3 * 4 * 2 * 2 * 600 mm • (4.5 * 6 * 6 * 6 * 6 * 6 * 6 * 6 * 6 * 6 * 6	10.71* 8.31* Counterweigl 8.11* 8.33* 8.8.96 8.29 7.79 7.60 6.42* Counterweig 6.24* 6.52* 6.52* 6.58* 9.06* 8.48 7.90	6.0 6.66 * 7.11 * 7.95 * 8.33 8.17 7.17 * 4.89 * ht 5.0 t 6.00 * 6.27 * 6.72 * 7.54 * 8.38	7.97 * 5.98 5.79 5.51 5.26 5.11 5.08 4.89 * 6.00 * 6.00 * 6.00 * 5.88 5.58 5.30	5.61* 5.82* 6.00 5.92 4.91* 4.73* 5.33* 5.59* 5.92*	4.09 3.98 3.87 3.80 3.82 4.20 4.15 4.02 3.88		6.38 * M 7.81 * 6.13 * 6.13 * 6.57 * 6.52 * 6.22 * 6.38 * 4.40 * 4.41 * 4.40 * 4.04 * 4.24 *	(UNIT: 1	3.99 5.97 7.12 7.81 8.17 8.25 8.05 7.54 6.58 4.84 6.56 7.62 8.27 8.62 8.69
-3.0 m -4.5 m ARTICL A B Articulate 9.0 m 7.5 m 4.5 m 3.0 m 1.5 m -1.5 m -3.0 m Articulate 9.0 m 7.5 m 3.0 m 1.5 m 3.0 m 3.0 m 1.5 m 3.0 m 3.0 m	JLATED I d boom 5.85 8.89 *	BOOM • 3.0 m m • Arm 2.4 8.89 *	14.90 * 11.37 * W/O BU o m • Shoe 6 8.11 8.33 10.6 11.4 11.7 10.8 9.12 6.44 o m • Shoe 6.24 6.55 6.55 * 9.00 11.7 11.7 11.3	14.90 * 11.37 * ICKET 4.5 m 600 mm • (* 3 * 4 * 3 * 4 * 87 * 2 * 2 * 600 mm • (4 * 2 * 3 * 6 * 5 5 * 4 * 0 *	10.71* 8.31* Counterweigl 8.11* 8.33* 8.96 8.29 7.79 7.60 6.642* Counterweig 6.24* 6.52* 6.58* 9.06* 8.48	6.0 6.66 * 7.11 * 7.95 * 8.33 8.17 7.17 * 4.89 * ht 5.0 t	7.97 * 5.98 5.79 5.51 5.26 5.11 5.08 4.89 *	5.61* 5.82* 6.00 5.92 4.91* 4.73* 5.33* 5.59*	4.09 3.98 3.87 3.80 3.82 4.20 4.15 4.02		7.81 * 6.13 * 5.26 * 5.22 5.38 4.80 * 3.84 * 5.28 * 4.41 * 4.08 * 3.98 * 4.04 * 4.04 *	7.81 * 5.99 4.49 3.38 3.47 3.80 3.84 * 5.28 * 4.41 * 4.07 3.51 3.23	5.49 1000 KG 3.99 5.97 7.12 7.81 8.17 8.25 8.05 7.54 6.58 4.84 6.56 7.62 8.27 8.62

(UNIT: 1000 KG)

5.62

6.82

7.55

Max. reach

<u>(</u>

6.27 *

4.88

4.11

5

6.27 *

5.74 *

5.61 *



STANDARD AND OPTIONAL EQUIPMENT

• Standard • Optional

Engine

- Develon DLo6P, Stage V compliant, DOC, SCR and DPF post treatment, water-cooled diesel engine with Wastegate Turbocharger and air-to-air intercooler
- Auto-idle function
- · Auto shut-off
- No FGR

Hydraulic system

- Boom and arm flow regeneration
- Fine swing mode, on or off from cab
- Swing anti-rebound valves
- Spare ports (valve)
- One-touch power boost function
- Double way line high flow + Breaker piping (PE3C)
- Smart Power Control (SPC)
- Cylinder cushioning & contamination seals
- Clamshell piping (diverter valve from bucket cylinder)
- Hydraulic piping low flow for rotating or tilting tool (joystick control)
- O Hydraulic piping for quick-coupler
- O Double pump flow
- Floating boom

Cab & interior

- Pressurized sound-insulated and CabSus mounted cab
- Fully adjustable air suspension seat with heater
- Air conditioning with climate control
- Pull-up type front window sun roller blind and removable lower front window
- Sliding left window
- Intermittent upper and lower windshield parralel wiper
- Rain visor
- Rear window defroster switch
- Adjustable PPC wrist control levers for arm boom bucket and swing
- Joysticks & pedals provide proportional control of auxiliary hydraulic lines
- Pedal for auxiliary control 1 & 2 ways
- Jog shuttle switch
- DEVELON Smart Touch 8" touch screen, all-in-one
- Attachment management system
- Engine speed (RPM) control dial
- Automatic travel speed
- 4 operating modes & 4 working modes
- Multiple storage compartments (e.g. document holder under seat)
- Storage area (tools etc.)
- Heating and cooling lunch box
- Flat spacious easy-to-clean floor
- Keyless start (Develon Smart Key) & remote door lock/unlock
- Anti-theft protection
- 12 V spare power socket
- Serial communication port for laptop PC interface
- Remote radio ON/OFF switch
- Loudspeakers and connections for radio
- $\bullet\,$ DAB Radio with Bluetooth streaming and handsfree call system
- Rear and side view camera
- o 360° all-around view camera (AVM)
- O 360° all-around view camera (AVM) + ultrasonic detection
- Fully adjustable air suspension seat (heating & cooling)

Safety

- Roll Over Protective Structure (ROPS)
- Boom and arm cylinder safety valves
- Overload warning device
- Large guard rails on upper structure and steps
- Rotating beacon
- Punched metal anti-slip plates
- Hydraulic safety lock lever
- Safety glass
- Hammer for emergency escape
- Right and left rear-view mirrors
- Lockable fuel cap and covers
- Battery cut-off switch
- Emergency engine stop switch and hydraulic pump control switch
- Engine restart prevention system
- Guard rails (ISO 2867:2011)
- Parking brake
- LED 9 work lights (2 boom lamp, 5 body lamps, 2 additional lamps on cab)
- LED work lights 4 additional lamps (2 in the front, 2 in the rear of the cab)
- Falling Objects Guard System top and front cab guards (ISO 10262 level II and SAE J1356)
- Front window upper and lower guards

Other

- DX245NHD-7: 5700 mm boom 2400 mm arm 5000 kg counterweight
- DX235LC-7: 5700 mm boom 2900 mm arm 5000 kg counterweight
- DEVELON Fleet Management Web(telematic system)
- Auto shut-off fuel filler pump
- Double element air cleaner and pre-filtered Turbo dust separator
- Fuel pre-filter with water separator sensor
- Dust screen for radiator/oil cooler
- Self-diagnostic function
- Batteries (2 × 12 V, 150 Ah) alternator (24 V, 100 A)
- Hydrostatic drive with 2-speed power shift transmission
- Remote greasing for swing circle and work group pivot points
- O Arms: 2400 mm and 2900 mm
- O Boom: 5850 mm articulated boom
- O DEVELON buckets: full range of GP, HD & rock buckets
- O DEVELON breakers and DEVELON quick-couplers
- Automatic lubrication system
- Air compressor

Undercarriage DX245NHD-7

- HD undercarriage with 30 t class excavator components
- Narrow fixed undercarriage 2540 mm with 550 mm heavy duty shoes
- Full Track Guard for heavy duty application

Undercarriage DX235LC-7

- Standard fixed undercarriage 2990 mm with 600 mm triple grouser shoes
- o 700 mm triple grouser shoes
- O 800 mm triple grouser shoes
- 900 mm triple grouser shoes

DEVELON FLEET MANAGEMENT JOB SITE MANAGEMENT WORK EFFICIENCY MANAGEMENT **PROACTIVE** PREVENTIVE MAINTENANCE SERVICE **OPERATION TREND** Total operation hours and operation hours by mode **FUEL EFFICIENCY*** Fuel level and fuel consumption **LOCATION** GPS and geo-fence REPORTS Operation report & utilization **WARNING & ALERT** Detect machine warnings, antenna disconnection, and geo/time fence **FILTER & OIL MANAGEMENT** Preventive maintenance by item replacement cycle

TELEMATICS TERMINAL

Terminal device is installed and connected to a machine to capture machine data.

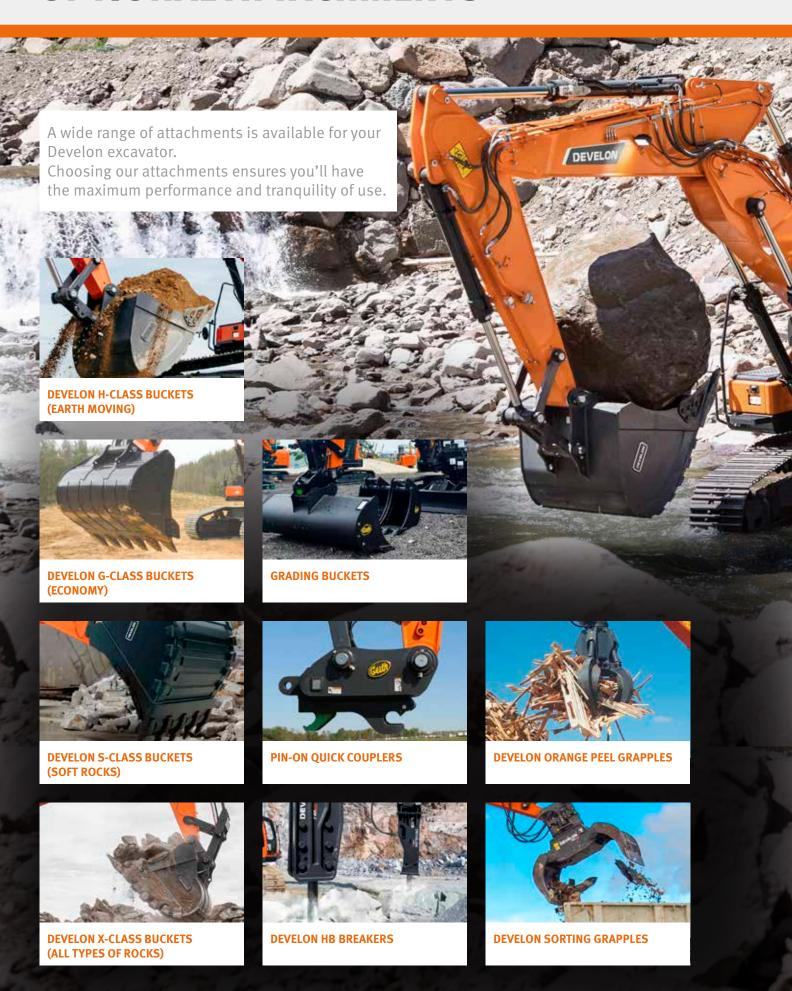
TELECOMMUNICATION

Develon provides dual-mode (Mobile, Satellite) communication to maximize communication coverage

DEVELON FLEET MANAGEMENT WEB

Users can monitor machine status from Develon Fleet Management Web.

OPTIONAL ATTACHMENTS



LIST OF ATTACHMENTS

● Standard ○ Optional

DX245NHD-7 & DX235LC-7

- O Universal Pin-on Quick Coupler
- O Set of 2 attachment pins Ø80 mm
- Develon H-class bucket (earth moving), width 796 mm, capacity o.60 m³,
 4 heavy duty teeth
- Develon H-class bucket (earth moving), width 946 mm, capacity 0.76 m³,
 4 heavy duty teeth
- Develon H-class bucket (earth moving), width 1096 mm, capacity 0.92 m³,
 heavy duty teeth
- Develon H-class bucket (earth moving), width 1246 mm, capacity 1.08 m³,
 heavy duty teeth
- Develon H-class bucket (earth moving), width 1396 mm, capacity 1.24 m³,
 heavy duty teeth
- Develon H-class bucket (earth moving), width 1396 mm, capacity 1.24 m³,
 heavy duty teeth
- Develon H-class bucket (earth moving), width 1496 mm, capacity 1.35 m³, 6 heavy duty teeth
- Develon H-class bucket (earth moving), width 1646 mm, capacity 1.51 m³, 6 heavy duty teeth
- Develon H-class bucket (earth moving), width 1546 mm, capacity 1.40 m³, 6 heavy duty teeth
- Develon S-class bucket (soft rocks), width 1394 mm, capacity 1.23 m³,
 5 severe duty teeth
- Develon S-class bucket (soft rocks), width 1094 mm, capacity 0.91 m³, 4 severe duty teeth
- Develon S-class bucket (soft rocks), width 1244 mm, capacity 1.07 m³, 5 severe duty teeth
- Develon G-class bucket (economy), width 768 mm, capacity 0.51 m³,
 3 general duty teeth
- Develon G-class bucket (economy), width 1125 mm, capacity o.81 m³, 5 general duty teeth
- Develon G-class bucket (economy), width 1369 mm, capacity 1.05 m³, 5 general duty teeth
- Develon G-class bucket (economy), width 1490 mm, capacity 1.17 m³, 6 general duty teeth
- Develon G-class bucket (economy), width 1604 mm, capacity 1.28 m³, 6 general duty teeth

- Geith grading bucket, o.800 m³, width 1500 mm
- O Geith grading bucket, 0.980 m³, width 1800 mm
- O Geith grading bucket, 1.090 m³, width 2000 mm
- Geith grading bucket, 1.160 m³, width 2100 mm
- O Kit 2100 mm bolt-on edge for 230104-01055
- O Sorting grapple MG22, 750 l, 360° rotation, jaw width 1000 mm
- O Develon Hydraulic Breaker HB22H, 350-500 bpm, 120 dB
- O Develon Hydraulic Breaker HB22FH, 350-500 bpm, 120 dB, with auto-greasing & protection against blank firing
- O Geith heavy duty bucket, 0.280 m³, width 450 mm, 3 teeth
- O Geith heavy duty bucket, 0.400 m³, width 600 mm, 3 teeth
- Geith heavy duty bucket, 0.535 m³, width 750 mm, 4 teeth
- O Geith heavy duty bucket, o.670 m³, width 900 mm, 5 teeth
- O Geith heavy duty bucket, 0.805 m³, width 1050 mm, 5 teeth
- O Geith heavy duty bucket, 0.940 m³, width 1200 mm, 5 teeth
- Geith heavy duty bucket, 1.075 m³, width 1350 mm, 6 teeth
- Geith heavy duty bucket, 1.210 m³, width 1500 mm, 6 teeth
- O Geith rock bucket, 0.280 m³, width 450 mm, 3 teeth
- Geith rock bucket, o.400 m³, width 600 mm, 3 teeth
- Geith rock bucket, 0.535 m³, width 750 mm, 4 teeth
- \circ Geith rock bucket, o.670 m³, width 900 mm, 5 teeth
- O Geith rock bucket, 0.805 m³, width 1050 mm, 5 teeth
- \circ Geith rock bucket, 0.940 m³, width 1200 mm, 5 teeth
- Geith rock bucket, 1.075 m³, width 1350 mm, 6 teeth
- O Geith rock bucket, 1.210 m³, width 1500 mm, 6 teeth

Powered by Innovation

DISCOVER MORE: DX245NHD-7



DX235LC-7





HD Hyundai Infracore Europe s.r.o. IBC - Pobřežní 620/3, 186 00 Praha 8-Karlín Czech Republic